

## Continue adding colour to make this floral arrangement your own design ...






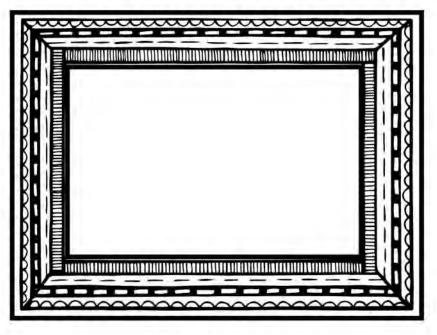



Cutout these flower parts and layer them to build your own bloom ...






Fill these frames with colourful flowers ...






Add a different colour to each wing of every butterfly ...




Once coloured, you could cutout and fold your butterflies in half, making them a three-dimensional addition to your decorated flower arrangements ...












Arrange your collaged and decorated flowers, butterflies or fruit in this vase to create your own unique display. You could even place some real flowers that are fresh or dried to bring your arrangement to life!





















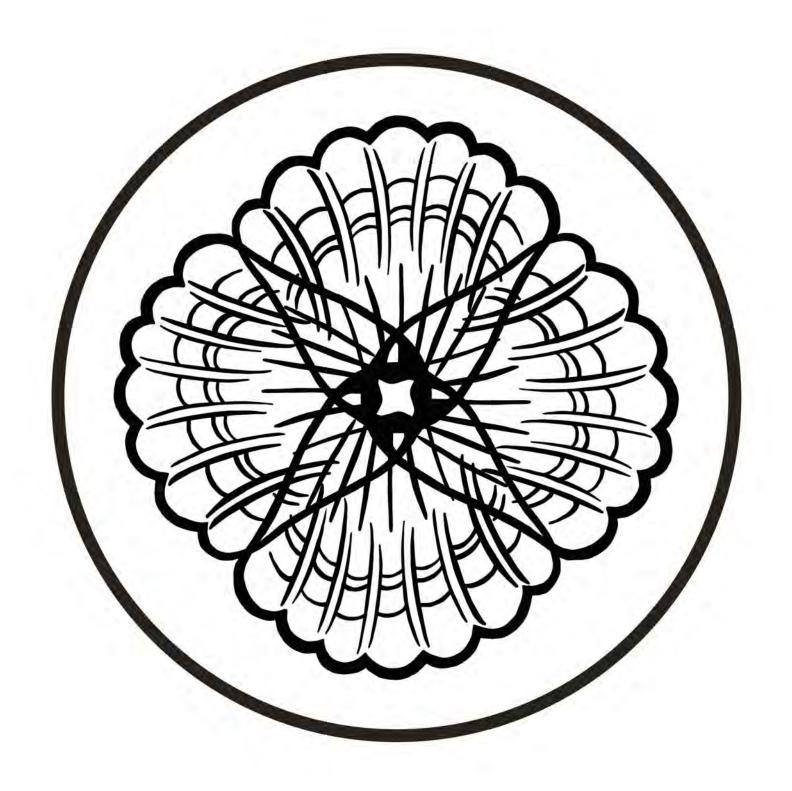
## Add colour to this seashell motif pattern ...





## Add colour to this seashell motif pattern ...



## Add colour to this seashell motif pattern ...







Fill these fruits found in an everyday fruit bowl with bursts of bright colour...

